

## las vegas **CONVENTION CENTER**

PERMIT

VegasMeansBusiness.com

THIS EXPANSION IS OUR COMMITMENT TO OUR CLIENTS -TO DELIVER THE EXCELLENT SERVICE AND AMENITIES THAT HAVE MADE LAS VEGAS THE WORLD'S PREMIER DESTINATION.

#### **IN THIS AGE OF INNOVATION**, Las Vegas allows

visionaries to come together to share ideas and push their industries even further by providing the world's top destination for conventions and trade shows.

Beyond the ability to accommodate convention and trade shows of any size with millions of square feet of indoor and outdoor exhibit and meeting space, guests and attendees are met with an unrivaled experience from the moment they arrive.

Las Vegas has hospitality professionals trained to handle your needs. On top of unparalleled entertainment opportunities from award-winning shows, to professional sports, Las Vegas is home to world-class cuisine, one-of-a-kind attractions, excellent shopping and a variety of outdoor activities.

With the space, technology and commitment to excellence, there is no question that Las Vegas is the quintessential convention and trade show locale.

# TABLE OF CONTENTS

#### CONVENTION CENTER OVERV

CAMPUS MAP

#### **MEETING ROOMS & EXHIBIT H**

EXHIBIT HALLS

MEETING ROOMS C102, C20

MEETING ROOMS N213 - N2

MEETING ROOMS N252-N264

MEETING ROOMS S201 - S23

MEETING ROOMS W101-W11

MEETING ROOMS W219 - W2

MEETING ROOMS W301-W32

FREIGHT AND ROLL-UP DOO

#### PARKING LOTS

#### **SERVICES & POLICIES**

/IEW	05
	06
HALLS	09
	11
1-C206, N101-120, N201-N212	13
51	15
4, DIAMOND 1-4, S101-S118	17
33	19
10, W201-W218	21
243	23
27, TERRACE	25
R MAPS	26
	29
	30

#### WE'VE CONSIDERED ALL YOUR OPTIONS.

The Las Vegas Convention and Visitors Authority presents the Las Vegas Convention Center, a facility designed to maximize your event's convenience, efficiency and impact. The Las Vegas Convention Center can accommodate almost any size meeting or convention.

#### **OUTSTANDING FACILITIES AND MEETING ROOMS**

- The new West Hall will provide an additional 600,000 square feet of exhibition space, 150,000 square feet of meeting room space including a 14,000 square-foot outdoor terrace with views of the iconic Strip
- Exhibit halls all contiguous space
- 2,542,591 square feet of exhibit space for 13,238 10'x10' booths
- 391,536 square feet of meeting space
- 225 meeting rooms

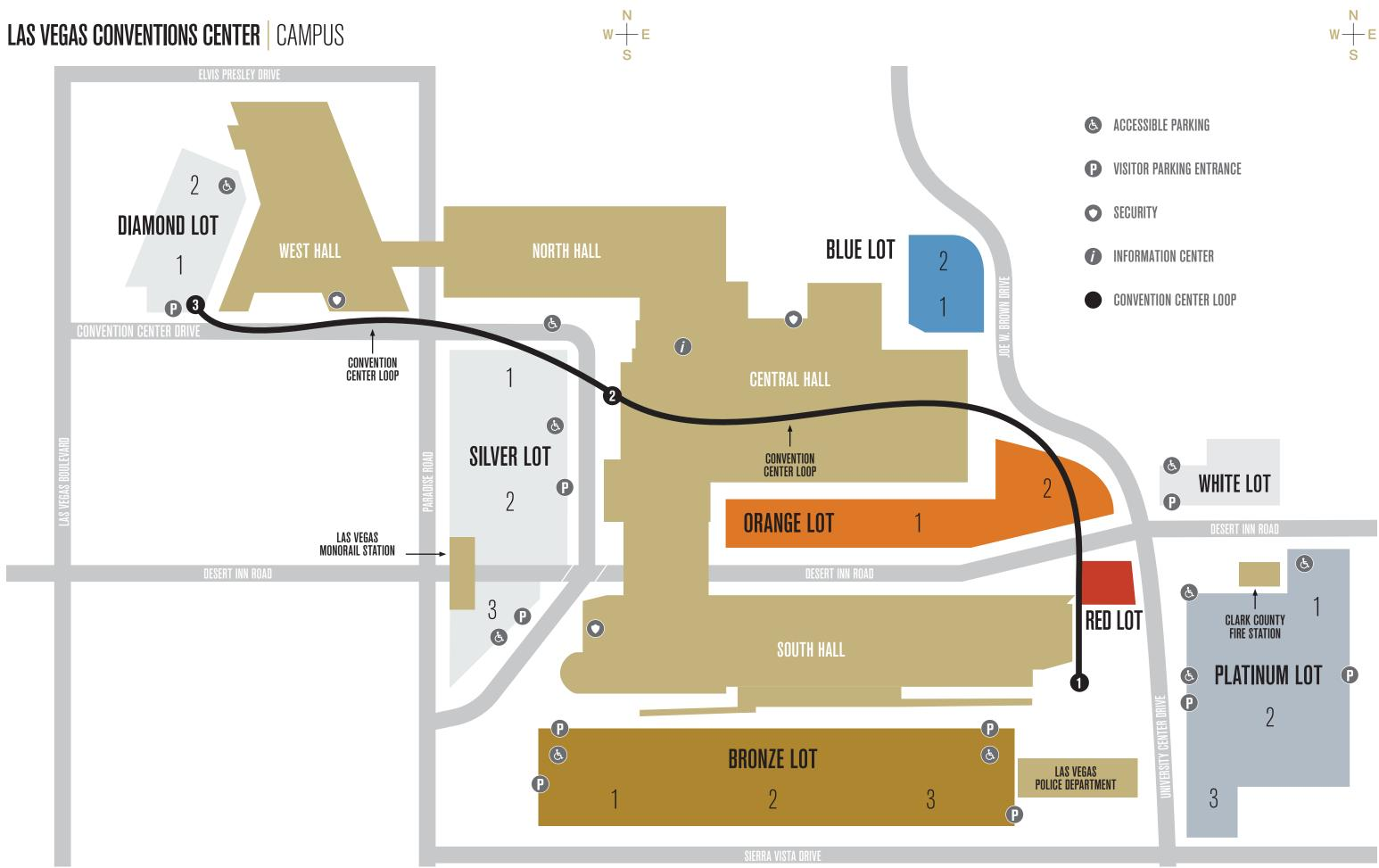
#### THE BORING COMPANY UNDERGROUND TRANSPORTATION SYSTEM

The first commercial endeavour for The Boring Company, the Convention Center Loop will serve as an innovative, fun and quick transportation solution to move thousands of convention attendees throughout the more than 200-acre campus.


#### THE BORING COMPANY IS EXCITED TO CONTRIBUTE TO THE FUTURE OF LAS VEGAS, AND WORK WITH LEADERS WHO HAVE A VISION FOR TRANSPORTATION.

STEVE DAVIS, TBC PRESIDENT

- 225,000-square-foot lobby/registration space
- Two 15,000-square-foot restaurants: Lucky's Restaurant seats 600 and Aces offers a combined total of nearly 1,000 seats
- Full compliance with the American Disabilities Act
- Parking for more than 5,000 cars
- The 11 halls on ground level in the North, Central, South and West halls have a floor-load of 450 lbs. per square foot and the two halls on the second floor in the South halls have 300 lbs. per square foot load capacity

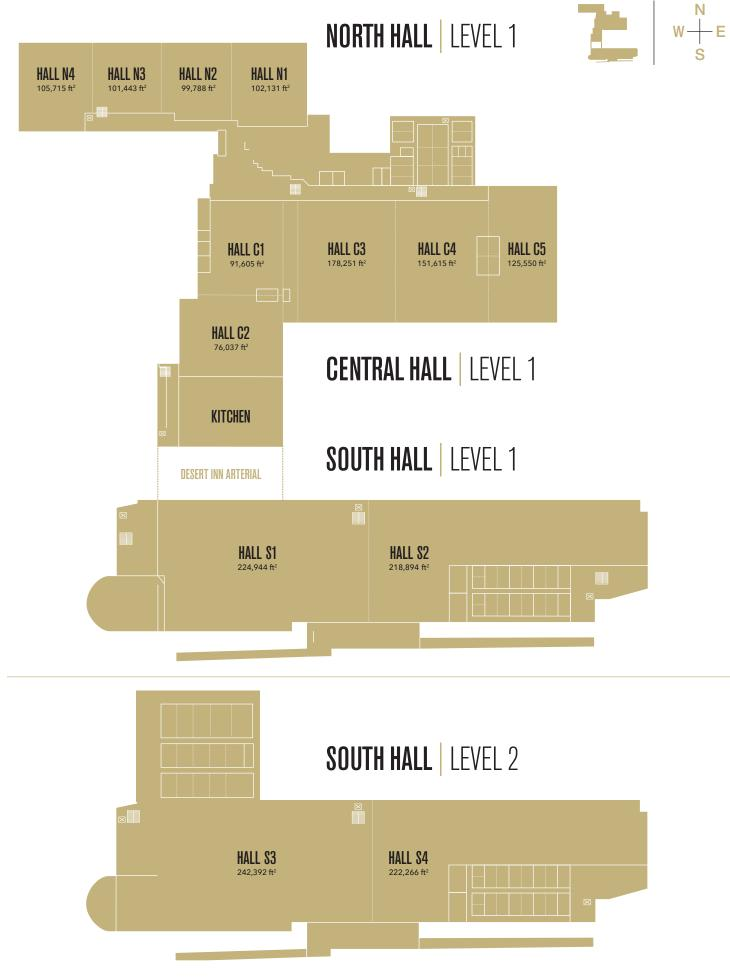








# h **& EXHIBIT HALLS**



#### **EXHIBIT HALL INFORMATION**

EXHIBIT Hall	SQUARE FEET	
N1	102,131	
N2	99,788	
N3	101,443	
N4	105,715	
TOTAL N1-N4	409,077	
C1	91,605	
C2	76,037	
C3	178,251	
C4	151,615	
C5	125,550	
TOTAL C1-C5	623,058	
S1	224,944	
S2	218,894	
S3	242,392	
S4	222,266	
TOTAL S1-S4	908,496	
W1	140,960	
W2	155,790	
W3	151,010	
W4	154,200	
TOTAL W1-W4	601,960	
TOTAL ALL HALLS	2,542,591	

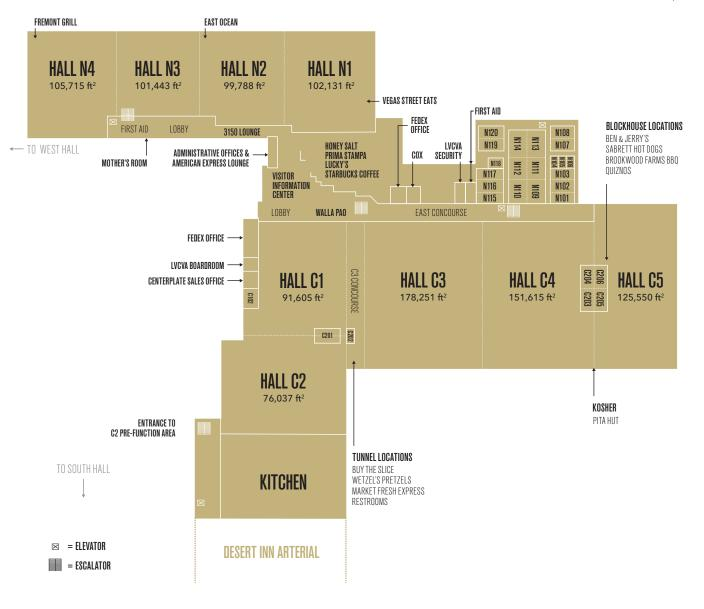
WEST HALL | LEVEL 1

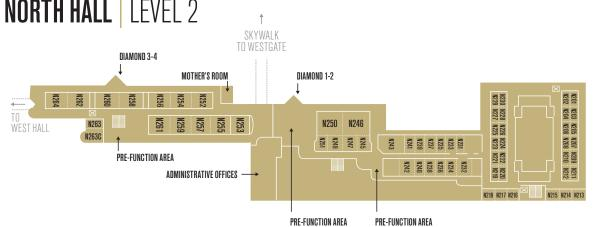
DAILY Rate \$	CEILING Height	10X10 ROOM Capacity
\$17,850	35'	510
\$17,450	35'	514
\$17,750	33'	505
\$18,500	33'	540
\$71,550		2.069
\$16,050	25'	501
\$13,300	25'	427
\$31,200	31' & 35'	1,006
\$26,550	35'	852
\$21,950	35'	667
\$109,050		3,453
\$35,450	25'	1,082
\$34,500	30'	1,043
\$38,200	25'	1,219
\$35,000	25'	1,078
\$143,150		4,422
\$ 24,700	42'	765
\$ 27,250	42'	843
\$ 26,450	42'	920
\$ 27,000	42'	806
\$ 105,450		3,334

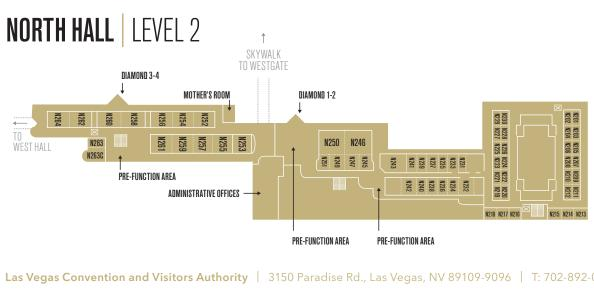
\$ 429,200



#### **CENTRAL & NORTH HALL** | LEVEL 1









## **MEETING ROOMS** | C102 – N212

C 102    51' x 42'    2,177    10'6'    NA    147    96    120      C 201    54' x 30'    1,598    98'    NA    125    48    80      C 202    28' x 29'    781    79'    NA    48    20    30      C 203    33' x 26'    870    86'    NA    55    32    40      C 204    33' x 26'    870    86'    NA    54    32    50      C 206    24' x 35'    775    86'    NA    54    32    50      N101    50' x 40'    2,020    12'    5700    158    80    120      N103    50' x 39'    2,038    12'    5700    159    80    120      N104    23' x 19'    463    12'    5150    21    16    20      N105    23' x 20'    475    12'6'    5150    21    16    20      N106    23' x 20'    479    12'6'    <	MEETING Room	ROOM DIMENSION	SQUARE Feet	CEILING Height	DAILY Rates	THEATER Capacity	CLASSROOM Capacity	BANQUET Capacity
C202    28' × 29'    761    79''    NA    48    20    30      C203    33' × 26'    870    8'6''    NA    55    32    40      C204    33' × 26'    869    8'6''    NA    55    32    40      C205    28' x 35'    775    8'6''    NA    38    24    40      C206    24' x 36'    835    8'6''    NA    54    32    50      N101    50' x 40'    2,020    12''    \$700    158    80    120      N102    50' x 39'    2,026    12''    \$700    158    80    120      N103    50' x 39'    2,026    12''    \$700    144    72    10      N105    23' x 20'    479    12'6''    \$700    144    72    110      N106    29' x 46'    2,802    20'    \$1,000    240    128    180      N110    59' x 46'    2,812    20' <td>C102</td> <td>51' x 42'</td> <td>2,177</td> <td>10′6″</td> <td>NA</td> <td>147</td> <td>96</td> <td>120</td>	C102	51' x 42'	2,177	10′6″	NA	147	96	120
C203 $33' \times 26'$ $870$ $8'6'$ NA $55$ $32$ $40$ C204 $33' \times 26'$ $869$ $8'6'$ NA $55$ $32$ $40$ C205 $28' \times 35'$ $775$ $8'6'$ NA $38$ $24$ $40$ C206 $24' \times 36'$ $835$ $8'6'$ NA $54$ $32$ $50$ N101 $50' \times 40'$ $2,020$ $12'$ $5700$ $158$ $80$ $120$ N102 $50' \times 39'$ $2,026$ $12'$ $5700$ $159$ $80$ $120$ N103 $50' \times 39'$ $2,026$ $12'$ $5700$ $159$ $80$ $120$ N104 $23' \times 19'$ $463$ $12'$ $$150$ $28$ $12$ $20$ N105 $23' \times 20'$ $479$ $12'6''$ $$150$ $21$ $16$ $20$ N105 $23' \times 20'$ $479$ $12'6''$ $$5700$ $144$ $72$ $110$ N108 $50' \times 39'$ $2,030$ $12'6''$ $$700$ $144$ $72$ $110$ N108 $50' \times 39'$ $2,805$ $20'$ $$1,000$ $240$ $128$ $180$ N111 $59' \times 46'$ $2,805$ $20'$ $$1,000$ $240$ $128$ $180$ N111 $59' \times 46'$ $2,812$ $20'$ $$1,000$ $240$ $128$ $180$ N113 $59' \times 46'$ $2,813$ $20'$ $$1,000$ $240$ $128$ $180$ N111 $59' \times 46'$ $2,813$ $20'$ $$1,000$ $240$ $128$ $180$ <t< td=""><td>C201</td><td>54' x 30'</td><td>1,598</td><td>9'8"</td><td>NA</td><td>125</td><td>48</td><td>80</td></t<>	C201	54' x 30'	1,598	9'8"	NA	125	48	80
C204    33" × 26'    869    8'6"    NA    55    32    40      C205    28" x 35'    775    8'6"    NA    38    24    40      C206    24" x 36'    835    8'6"    NA    54    32    50      N101    50" x 40"    2,020    12"    \$700    158    80    120      N103    50" x 39"    2,038    12"    \$700    159    80    120      N104    23" x 19"    463    12"    \$150    28    12    20      N105    23" x 20"    479    12'6"    \$150    21    16    20      N106    23" x 20"    475    12'6"    \$700    144    72    110      N108    50" x 39"    2,030    12'6"    \$700    144    72    110      N110    59" x 46'    2,802    20"    \$1,000    240    128    180      N111    59" x 46'    2,802    20" <td>C202</td> <td>28' x 29'</td> <td>781</td> <td>7'9″</td> <td>NA</td> <td>48</td> <td>20</td> <td>30</td>	C202	28' x 29'	781	7'9″	NA	48	20	30
C205    28'×35'    775    8'6"    NA    38    24    40      C206    24'×36'    835    8'5"    NA    54    32    50      N101    50'×40'    2,020    12'    \$700    158    80    120      N102    50'×39'    2,038    12'    \$700    158    80    120      N103    50'×39'    2,026    12'    \$700    158    80    120      N104    23'×19'    463    12'    \$150    28    12    20      N105    23'×20'    475    12'6'    \$150    21    16    20      N106    23'×20'    475    12'6'    \$700    144    72    110      N108    50'×39'    2,030    12'6'    \$700    144    72    110      N110    59'×46'    2,802    20'    \$1,000    240    128    180      N111    59'×46'    2,812    20'    \$1,	C203	33' x 26'	870	8′6″	NA	55	32	40
C206    24'x36'    835    86''    NA    54    32    50      N101    50'x40'    2,020    12'    \$700    158    80    120      N102    50'x39'    2,038    12'    \$700    158    80    120      N103    50'x39'    2,026    12'    \$700    159    80    120      N104    23'x20'    479    12'6'    \$150    21    16    20      N105    23'x20'    475    12'6'    \$150    21    16    20      N106    23'x20'    475    12'6'    \$700    144    72    110      N108    50'x39'    2,030    12'6'    \$700    144    72    110      N109    59'x46'    2,802    20'    \$1,000    240    128    180      N111    59'x46'    2,802    20'    \$1,000    240    128    180      N113    59'x46'    2,802    20'	C204	33' x 26'	869	8′6″	NA	55	32	40
N101    50° x 40'    2,020    12'    \$700    158    80    120      N102    50° x 39'    2,038    12'    \$700    158    80    120      N103    50° x 39'    2,026    12'    \$700    159    80    120      N104    23' x 19'    463    12'    \$150    28    12    20      N105    23' x 20'    477    12'6"    \$150    21    16    20      N106    23' x 20'    475    12'6"    \$5700    144    72    110      N108    50' x 39'    2,030    12'6"    \$700    144    72    110      N109    59' x 46'    2,807    20'    \$1,000    240    128    180      N111    59' x 46'    2,805    20'    \$1,000    240    128    180      N112    59' x 46'    2,813    20'    \$1,000    240    128    180      N114    59' x 46'    2,813 <td>C205</td> <td>28' x 35'</td> <td>775</td> <td>8′6″</td> <td>NA</td> <td>38</td> <td>24</td> <td>40</td>	C205	28' x 35'	775	8′6″	NA	38	24	40
N102    S0' x 39'    2,038    12'    \$700    158    80    120      N103    50' x 39'    2,026    12'    \$700    159    80    120      N104    23' x 19'    463    12'    \$150    28    12    20      N105    23' x 20'    479    12'6''    \$150    21    16    20      N106    23' x 20'    475    12'6''    \$150    21    16    20      N106    23' x 20'    475    12'6''    \$100    144    72    110      N108    50' x 39'    2,030    12'6''    \$1000    240    128    180      N110    59' x 46'    2,814    20'    \$1,000    240    128    180      N111    59' x 46'    2,802    20'    \$1,000    240    128    180      N111    59' x 46'    2,813    20'    \$1,000    240    128    180      N1114    59' x 46'    2,81	C206	24' x 36'	835	8'6"	NA	54	32	50
N103 $50^{\circ} x 39^{\circ}$ 2,02612'\$70015980120N104 $23^{\circ} x 19^{\circ}$ 46312'\$150281220N105 $23^{\circ} x 20^{\circ}$ 479 $12^{\circ} a^{\circ}$ \$150211620N106 $23^{\circ} x 20^{\circ}$ 475 $12^{\circ} a^{\circ}$ \$150211620N107 $50^{\circ} x 40^{\circ}$ 2,029 $12^{\circ} a^{\circ}$ \$70014472110N108 $50^{\circ} x 39^{\circ}$ 2,030 $12^{\circ} a^{\circ}$ \$1,000240128180N110 $59^{\circ} x 46^{\circ}$ 2,80220'\$1,000240128180N111 $59^{\circ} x 46^{\circ}$ 2,80520'\$1,000240128180N112 $59^{\circ} x 46^{\circ}$ 2,81220'\$1,000240128180N113 $59^{\circ} x 46^{\circ}$ 2,81220'\$1,000240128180N114 $59^{\circ} x 46^{\circ}$ 2,81320'\$1,000240128180N115 $50^{\circ} x 40^{\circ}$ 2,032 $12^{\circ} a^{\circ}$ \$70014472110N116 $50^{\circ} x 39^{\circ}$ 2,027 $12^{\circ} a^{\circ}$ \$70014472110N116 $50^{\circ} x 39^{\circ}$ 2,025 $12^{\circ} a^{\circ}$ \$70014472110N117 $50^{\circ} x 39^{\circ}$ 2,025 $12^{\circ} a^{\circ}$ \$70014472110N118 $31^{\circ} x 23^{\circ}$ 727 $12^{\circ} a^{\circ}$ \$70014472 <td>N101</td> <td>50' x 40'</td> <td>2,020</td> <td>12′</td> <td>\$700</td> <td>158</td> <td>80</td> <td>120</td>	N101	50' x 40'	2,020	12′	\$700	158	80	120
N104    23'x 19'    463    12'    \$150    28    12    20      N105    23'x 20'    479    12'6''    \$150    21    16    20      N106    23'x 20'    475    12'6''    \$150    21    16    20      N107    50'x 40'    2,029    12'6''    \$700    144    72    110      N108    50'x 39'    2,030    12'6''    \$700    144    72    110      N109    59'x 46'    2,809    20'    \$1,000    240    128    180      N110    59'x 46'    2,802    20'    \$1,000    240    128    180      N111    59'x 46'    2,805    20'    \$1,000    240    128    180      N113    59'x 46'    2,812    20'    \$1,000    240    128    180      N114    59'x 46'    2,813    20'    \$1,000    240    128    180      N115    50'x 39'    2,042	N102	50' x 39'	2,038	12′	\$700	158	80	120
N105    23 × 20'    479    12'6"    \$150    21    16    20      N106    23' × 20'    475    12'6"    \$150    21    16    20      N107    50' × 40'    2,029    12'6"    \$700    144    72    110      N108    50' × 39'    2,030    12'6"    \$700    144    72    110      N109    59' × 46'    2,809    20'    \$1,000    240    128    180      N110    59' × 46'    2,814    20'    \$1,000    240    128    180      N111    59' × 46'    2,812    20'    \$1,000    240    128    180      N113    59' × 46'    2,812    20'    \$1,000    240    128    180      N113    59' × 46'    2,813    20'    \$1,000    240    128    180      N114    59' × 46'    2,813    20'    \$1,000    240    128    100      N115    50' × 39'    <	N103	50' x 39'	2,026	12′	\$700	159	80	120
N10623' x 20'47512'6"\$150211620N10750' x 40'2,02912'6"\$70014472110N10850' x 39'2,03012'6"\$70014472110N10959' x 46'2,80920'\$1,000240128180N11059' x 46'2,81420'\$1,000240128180N11159' x 46'2,80220'\$1,000240128180N11259' x 46'2,80520'\$1,000240128180N11359' x 46'2,81220'\$1,000240128180N11459' x 46'2,81320'\$1,000240128180N11459' x 46'2,81320'\$1,000240128180N11459' x 46'2,81320'\$1,000240128180N11550' x 40'2,03212'6"\$70014472110N11650' x 39'2,02712'6"\$70014472110N11750' x 39'2,02512'6"\$70014472110N11831' x 23'72712'6"\$70014472110N12050' x 39'2,03212'6"\$70014472110N20142' x 28'1,06512'\$350804050N20342' x 28'1,06512'\$35	N104	23' x 19'	463	12′	\$150	28	12	20
N107    50' × 40'    2,029    12'6"    \$700    144    72    110      N108    50' × 39'    2,030    12'6"    \$700    144    72    110      N109    59' × 46'    2,809    20'    \$1,000    240    128    180      N110    59' × 46'    2,814    20'    \$1,000    240    128    180      N111    59' × 46'    2,802    20'    \$1,000    240    128    180      N112    59' × 46'    2,805    20'    \$1,000    240    128    180      N113    59' × 46'    2,813    20'    \$1,000    240    128    180      N114    59' × 46'    2,813    20'    \$1,000    240    128    180      N114    59' × 46'    2,032    12'6"    \$700    144    72    110      N116    50' × 39'    2,027    12'6"    \$700    144    72    110      N118    31' × 23'	N105	23' x 20'	479	12'6"	\$150	21	16	20
N108 $50' \times 39'$ $2,030$ $12'6''$ $\$700$ $144$ $72$ $110$ N109 $59' \times 46'$ $2,809$ $20'$ $\$1,000$ $240$ $128$ $180$ N110 $59' \times 46'$ $2,814$ $20'$ $\$1,000$ $240$ $128$ $180$ N111 $59' \times 46'$ $2,802$ $20'$ $\$1,000$ $240$ $128$ $180$ N112 $59' \times 46'$ $2,805$ $20'$ $\$1,000$ $240$ $128$ $180$ N113 $59' \times 46'$ $2,812$ $20'$ $\$1,000$ $240$ $128$ $180$ N114 $59' \times 46'$ $2,813$ $20'$ $\$1,000$ $240$ $128$ $180$ N115 $50' \times 40'$ $2,032$ $12'6''$ $\$700$ $144$ $72$ $110$ N116 $50' \times 39'$ $2,027$ $12'6''$ $\$700$ $144$ $72$ $110$ N117 $50' \times 39'$ $2,027$ $12'6''$ $\$700$ $144$ $72$ $110$ N118 $31' \times 23'$ $727$ $12'6''$ $\$700$ $144$ $72$ $110$ N120 $50' \times 39'$ $2,025$ $12'6''$ $\$700$ $144$ $72$ $110$ N201 $42' \times 27'$ $1,065$ $12'$ $\$350$ $80$ $40$ $50$ N202 $42' \times 28'$ $1,069$ $12'$ $\$350$ $80$ $40$ $50$ N203 $42' \times 27'$ $1,065$ $12'$ $\$350$ $80$ $40$ $50$ N204 $42' \times 28'$ $1,065$ $12'$ $\$350$ $80$	N106	23' x 20'	475	12'6"	\$150	21	16	20
N109    59' x 46'    2,809    20'    \$1,000    240    128    180      N110    59' x 46'    2,814    20'    \$1,000    240    128    180      N111    59' x 46'    2,802    20'    \$1,000    240    128    180      N112    59' x 46'    2,805    20'    \$1,000    240    128    180      N113    59' x 46'    2,812    20'    \$1,000    240    128    180      N114    59' x 46'    2,813    20'    \$1,000    240    128    180      N114    59' x 46'    2,813    20'    \$1,000    240    128    180      N115    50' x 40'    2,032    12'6''    \$700    144    72    110      N117    50' x 39'    2,027    12'6''    \$700    144    72    110      N118    31' x 23'    727    12'6''    \$700    144    72    110      N120    50' x 39' <td>N107</td> <td>50' x 40'</td> <td>2,029</td> <td>12'6"</td> <td>\$700</td> <td>144</td> <td>72</td> <td>110</td>	N107	50' x 40'	2,029	12'6"	\$700	144	72	110
N110 $59' \times 46'$ $2,814$ $20'$ $\$1,000$ $240$ $128$ $180$ N111 $59' \times 46'$ $2,802$ $20'$ $\$1,000$ $240$ $128$ $180$ N112 $59' \times 46'$ $2,805$ $20'$ $\$1,000$ $240$ $128$ $180$ N113 $59' \times 46'$ $2,812$ $20'$ $\$1,000$ $240$ $128$ $180$ N114 $59' \times 46'$ $2,813$ $20'$ $\$1,000$ $240$ $128$ $180$ N115 $50' \times 40'$ $2,032$ $12'6''$ $\$700$ $144$ $72$ $110$ N116 $50' \times 39'$ $2,044$ $12'6''$ $\$700$ $144$ $72$ $110$ N117 $50' \times 39'$ $2,027$ $12'6''$ $\$700$ $144$ $72$ $110$ N118 $31' \times 23'$ $727$ $12'6''$ $\$700$ $144$ $72$ $110$ N120 $50' \times 39'$ $2,025$ $12'6''$ $\$700$ $144$ $72$ $110$ N120 $50' \times 39'$ $2,025$ $12'6''$ $\$700$ $144$ $72$ $110$ N201 $42' \times 28'$ $1,065$ $12'$ $\$350$ $80$ $40$ $50$ N202 $42' \times 28'$ $1,065$ $12'$ $\$350$ $80$ $40$ $50$ N203 $42' \times 28'$ $1,065$ $12'$ $\$350$ $80$ $40$ $50$ N204 $42' \times 28'$ $1,065$ $12'$ $\$350$ $80$ $40$ $50$ N205 $38' \times 27'$ $954$ $12'$ $\$350$ $70$ <	N108	50' x 39'	2,030	12'6"	\$700	144	72	110
N11159' × 46'2,80220'\$1,000240128180N11259' × 46'2,80520'\$1,000240128180N11359' × 46'2,81220'\$1,000240128180N11459' × 46'2,81320'\$1,000240128180N11550' × 40'2,03212'6"\$70014472110N11650' × 39'2,04412'6"\$70014472110N11750' × 39'2,02712'6"\$70014472110N11831' × 23'72712'6"\$70014472110N11950' × 39'2,02512'6"\$70014472110N11950' × 39'2,03212'6"\$70014472110N12050' × 39'2,03212'6"\$70014472110N20142' × 28'1,06512'\$350804050N20342' × 28'1,06512'\$350804050N20442' × 28'1,06512'\$350804050N20438' × 27'95412'\$350703250N20638' × 27'96912'\$350703250N20838' × 27'96912'\$350703250	N109	59′ x 46′	2,809	20′	\$1,000	240	128	180
N11259' x 46'2,80520'\$1,000240128180N11359' x 46'2,81220'\$1,000240128180N11459' x 46'2,81320'\$1,000240128180N11550' x 40'2,03212'6"\$70014472110N11650' x 39'2,04412'6"\$70014472110N11750' x 39'2,02712'6"\$70014472110N11831' x 23'72712'6"\$250442430N11950' x 39'2,02512'6"\$70014472110N12050' x 39'2,03212'6"\$70014472110N20142' x 27'1,06512'\$350804050N20242' x 28'1,06912'\$350804050N20342' x 27'1,06512'\$350804050N20442' x 28'1,06512'\$350804050N20438' x 27'95412'\$350703250N20638' x 27'96912'\$350703250N20838' x 27'96912'\$350703250N20838' x 27'96912'\$350703250N20838' x 27'96912'\$350703250 </td <td>N110</td> <td>59' x 46'</td> <td>2,814</td> <td>20′</td> <td>\$1,000</td> <td>240</td> <td>128</td> <td>180</td>	N110	59' x 46'	2,814	20′	\$1,000	240	128	180
N11359' × 46'2,81220'\$1,000240128180N11459' × 46'2,81320'\$1,000240128180N11550' × 40'2,03212'6"\$70014472110N11650' × 39'2,04412'6"\$70014472110N11750' × 39'2,02712'6"\$70014472110N11831' × 23'72712'6"\$250442430N11950' × 39'2,02512'6"\$70014472110N12050' × 39'2,03212'6"\$70014472110N20142' × 27'1,06512'\$350804050N20242' × 28'1,06912'\$350804050N20342' × 27'1,06012'\$350804050N20442' × 28'1,06512'\$350703250N20538' × 27'95412'\$350703250N20638' × 27'96912'\$350703250N20738' × 27'96912'\$350703250N20838' × 27'96912'\$350703250N20838' × 27'96912'\$350703250	N111	59' x 46'	2,802	20′	\$1,000	240	128	180
N11459' x 46'2,81320'\$1,000240128180N11550' x 40'2,03212'6"\$70014472110N11650' x 39'2,04412'6"\$70014472110N11750' x 39'2,02712'6"\$70014472110N11831' x 23'72712'6"\$250442430N11950' x 39'2,02512'6"\$70014472110N12050' x 39'2,03212'6"\$70014472110N20142' x 27'1,06512'\$350804050N20242' x 28'1,06912'\$350804050N20342' x 27'1,06512'\$350804050N20442' x 28'1,06512'\$350804050N20538' x 27'95412'\$350703250N20638' x 27'96912'\$350703250N20838' x 27'96912'\$350703250	N112	59' x 46'	2,805	20'	\$1,000	240	128	180
N11550' x 40'2,03212'6"\$70014472110N11650' x 39'2,04412'6"\$70014472110N11750' x 39'2,02712'6"\$70014472110N11831' x 23'72712'6"\$250442430N11950' x 39'2,02512'6"\$70014472110N12050' x 39'2,03212'6"\$70014472110N20142' x 27'1,06512'\$350804050N20242' x 28'1,06912'\$350804050N20342' x 27'1,06512'\$350804050N20342' x 28'1,06512'\$350804050N20442' x 28'1,06512'\$350703250N20538' x 27'95412'\$350703250N20738' x 27'96912'\$350703250N20838' x 27'96912'\$350703250	N113	59' x 46'	2,812	20'	\$1,000	240	128	180
N11650' x 39'2,04412'6"\$70014472110N11750' x 39'2,02712'6"\$70014472110N11831' x 23'72712'6"\$250442430N11950' x 39'2,02512'6"\$70014472110N12050' x 39'2,03212'6"\$70014472110N20142' x 27'1,06512'\$350804050N20242' x 28'1,06912'\$350804050N20342' x 27'1,06012'\$350804050N20442' x 28'1,06512'\$350804050N20538' x 27'95412'\$350703250N20638' x 27'96912'\$350703250N20838' x 27'96912'\$350703250	N114	59' x 46'	2,813	20′	\$1,000	240	128	180
N11750' x 39'2,02712'6"\$70014472110N11831' x 23'72712'6"\$250442430N11950' x 39'2,02512'6"\$70014472110N12050' x 39'2,03212'6"\$70014472110N20142' x 27'1,06512'\$350804050N20242' x 28'1,06912'\$350804050N20342' x 27'1,06512'\$350804050N20442' x 28'1,06512'\$350804050N20538' x 27'95412'\$350703250N20638' x 27'96912'\$350703250N20838' x 27'96912'\$350703250	N115	50' x 40'	2,032	12'6"	\$700	144	72	110
N11831' x 23'72712'6"\$250442430N11950' x 39'2,02512'6"\$70014472110N12050' x 39'2,03212'6"\$70014472110N20142' x 27'1,06512'\$350804050N20242' x 28'1,06912'\$350804050N20342' x 27'1,06012'\$350804050N20442' x 28'1,06512'\$350804050N20538' x 27'95412'\$350703250N20638' x 27'96912'\$350703250N20838' x 27'96912'\$350703250	N116	50' x 39'	2,044	12'6"	\$700	144	72	110
N11950' x 39'2,02512'6"\$70014472110N12050' x 39'2,03212'6"\$70014472110N20142' x 27'1,06512'\$350804050N20242' x 28'1,06912'\$350804050N20342' x 27'1,06012'\$350804050N20442' x 28'1,06512'\$350804050N20538' x 27'95412'\$350703250N20638' x 27'96912'\$350703250N20838' x 27'96912'\$350703250	N117	50' x 39'	2,027	12'6"	\$700	144	72	110
N12050' x 39'2,03212'6"\$70014472110N20142' x 27'1,06512'\$350804050N20242' x 28'1,06912'\$350804050N20342' x 27'1,06012'\$350804050N20442' x 28'1,06512'\$350804050N20442' x 28'1,06512'\$350703250N20538' x 27'95412'\$350703250N20638' x 27'96912'\$350703250N20838' x 27'96912'\$350703250	N118	31' x 23'	727	12'6"	\$250	44	24	30
N201    42' x 27'    1,065    12'    \$350    80    40    50      N202    42' x 28'    1,069    12'    \$350    80    40    50      N203    42' x 27'    1,060    12'    \$350    80    40    50      N204    42' x 28'    1,065    12'    \$350    80    40    50      N204    42' x 28'    1,065    12'    \$350    80    40    50      N205    38' x 27'    954    12'    \$350    70    32    50      N206    38' x 27'    954    12'    \$350    70    32    50      N207    38' x 27'    969    12'    \$350    70    32    50      N208    38' x 27'    969    12'    \$350    70    32    50	N119	50' x 39'	2,025	12'6"	\$700	144	72	110
N20242' x 28'1,06912'\$350804050N20342' x 27'1,06012'\$350804050N20442' x 28'1,06512'\$350804050N20538' x 27'95412'\$350703250N20638' x 27'95412'\$350703250N20738' x 27'96912'\$350703250N20838' x 27'96912'\$350703250	N120	50' x 39'	2,032	12'6"	\$700	144	72	110
N20242' x 28'1,06912'\$350804050N20342' x 27'1,06012'\$350804050N20442' x 28'1,06512'\$350804050N20538' x 27'95412'\$350703250N20638' x 27'95412'\$350703250N20738' x 27'96912'\$350703250N20838' x 27'96912'\$350703250	N201	42' x 27'	1,065	12′	\$350	80	40	50
N20442' x 28'1,06512'\$350804050N20538' x 27'95412'\$350703250N20638' x 27'95412'\$350703250N20738' x 27'96912'\$350703250N20838' x 27'96912'\$350703250	N202	42' x 28'				80	40	50
N205    38' x 27'    954    12'    \$350    70    32    50      N206    38' x 27'    954    12'    \$350    70    32    50      N207    38' x 27'    969    12'    \$350    70    32    50      N208    38' x 27'    969    12'    \$350    70    32    50			1,060			80	40	50
N206    38' x 27'    954    12'    \$350    70    32    50      N207    38' x 27'    969    12'    \$350    70    32    50      N208    38' x 27'    969    12'    \$350    70    32    50	N204	42' x 28'	1,065	12′	\$350	80	40	50
N206    38' x 27'    954    12'    \$350    70    32    50      N207    38' x 27'    969    12'    \$350    70    32    50      N208    38' x 27'    969    12'    \$350    70    32    50	N205	38' x 27'	954	12′	\$350	70	32	50
N207    38' x 27'    969    12'    \$350    70    32    50      N208    38' x 27'    969    12'    \$350    70    32    50	N206	38' x 27'			\$350			50
N208 38' x 27' 969 12' \$350 70 32 50								
N209 43' x 28' 1,088 12' \$400 80 40 60		38' x 27'						
	N209	43' x 28'	1.088		\$400	80	40	60
N210 43' x 27' 1,079 12' \$400 80 40 60								
N211    43' x 28'    1,090    12'    \$400    80    40    60								
N212 43' x 27' 1,082 12' \$400 80 40 60								

## NORTH HALL | LEVEL 2



#### SKYWALK TO WESTGATE DIAMOND 3-4 DIAMOND 1-2 **MOTHER'S ROOM** N201 N203 N205 N207 N209 N211 N202 N204 N206 N208 N210 N212 N230 N228 N226 N224 N222 N220 N229 N227 N225 N223 N221 N219 TO WEST HALL N250 N246 N253 N25 N263 N263C N245 N247 N249 N251 N231 N233 N235 N237 N237 N239 N239 N239 N243 PRE-FUNCTION AREA N232 N234 N236 N238 N240 N242 N218 N217 N216 N215 N214 N213 PRE-FUNCTION AREA PRE-FUNCTION AREA



## **MEETING ROOMS** | N213 – N251

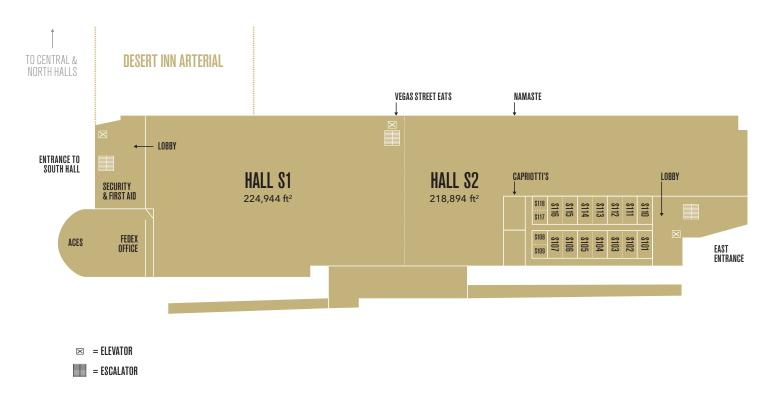
MEETING Room	ROOM DIMENSION	SQUARE Feet	CEILING Height	DAILY Rates	THEATER Capacity	CLASSROOM Capacity	BANQUET Capacity
N213	41' x 31'	1,068	12′	\$350	84	36	50
N214	30' x 31'	872	12′	\$300	44	24	40
N215	26' x 28'	755	12′	\$250	44	24	40
N216	26' x 20'	565	12′	\$200	28	16	30
N217	30' x 31'	857	12′	\$300	52	24	50
N218	40' x 31'	1,055	12′	\$350	72	32	50
N219	43' x 27'	1,086	12′	\$400	80	40	50
N220	43' x 27'	1,086	12′	\$400	80	40	50
N221	43' x 27'	1,076	12′	\$400	80	40	50
N222	43' x 27'	1,075	12′	\$400	80	40	50
N223	38' x 27'	956	12′	\$350	70	32	50
N224	38' x 27'	963	12′	\$350	70	32	50
N225	38' x 27'	955	12′	\$350	70	32	50
N226	38' x 27'	964	12′	\$350	70	32	50
N227	42' x 27'	1,061	12′	\$350	80	40	50
N228	42' x 27'	1,052	12′	\$350	80	40	50
N229	42' x 27'	1,067	12′	\$350	80	40	50
N230	42' x 27'	1,059	12′	\$350	80	40	50
N231	47' x 25'	1,155	13′	\$400	84	48	60
N232	45' x 43'	1,879	13′	\$650	160	80	120
N233	47' x 30'	1,379	13′	\$500	111	48	70
N234	43' x 30'	1,217	13′	\$450	91	40	70
N235	47' x 30'	1,379	13′	\$500	111	48	70
N236	43' x 30'	1,212	13′	\$400	85	40	70
N237	47' x 30'	1,381	13′	\$500	111	40	70
N238	43' x 29'	1,206	13′	\$400	85	32	60
N239	47' x 30'	1,379	13′	\$500	111	60	60
N240	43' x 30'	1,219	13′	\$450	78	60	50
N241	47' x 31'	1,380	13′	\$500	106	60	70
N242	43' x 43'	1,829	13′	\$650	139	80	100
N243	50' x 48'	2,298	12'6"	\$800	187	92	120
N245	45' x 37'	1,647	19′	\$600	105	64	80
N246	77' x 67'	5,206	19′	\$1,800	493	284	330
N247	45' x 40'	1,718	19′	\$600	119	80	90
N249	45' x 44'	1,903	19′	\$650	135	80	90
N250	77' x 67'	5,197	19′	\$1,800	493	264	320
N251	45' x 39'	1,640	19′	\$550	92	76	80

## NORTH HALL | LEVEL 2



#### SKYWALK TO WESTGATE DIAMOND 3-4 **MOTHER'S ROOM** DIAMOND 1-2 N201 N203 N202 N204 N25 N230 N228 N226 N224 N229 N227 N225 N223 TO WEST HALL N253 N255 N250 N246 N263 N263C C7N N.7P N205 N207 N206 N208 N231 N233 N235 N237 N237 N239 N241 N243 N245 N247 N249 N251 N209 N211 N210 N212 N222 N220 N221 N219 **PRE-FUNCTION AREA** N232 N234 N236 N238 N240 N242 N218 N217 N216 N215 N214 N213 **PRE-FUNCTION AREA PRE-FUNCTION AREA**

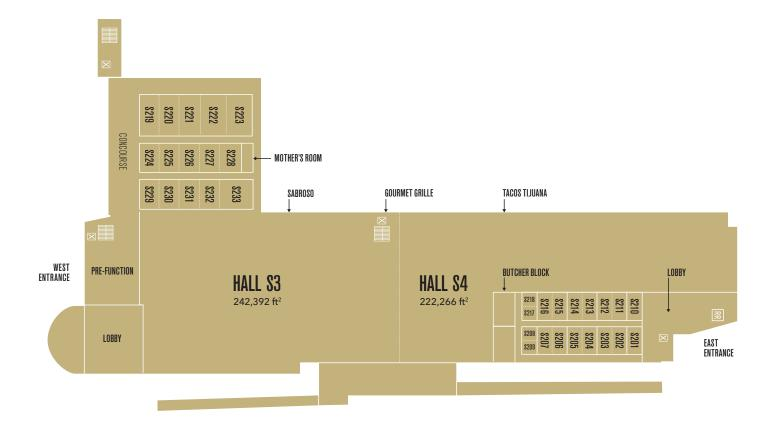
SOUTH HALL | LEVEL 1



### **MEETING ROOMS** | N252 – S118

MEETING Room	ROOM Dimension	SQUARE FEET	CEILING Height	DAILY Rates	THEATER Capacity	CLASSROOM Capacity	BANQUET Capacity
N252	58' x 47'	2,618	17'	\$900	232	128	130
N253	60'9" x 55'	3,218	17'	\$1,150	282	180	180
N254	59' x 47'	2,675	17'	\$950	234	136	130
N255	55' x 55'	2,934	17'	\$1,050	256	132	160
N256	62' x 47'	2,805	17'	\$1,000	253	144	170
N257	59' x 55'	3,180	17'	\$1,100	284	160	180
N258	63' x 47'	2,769	17'	\$950	254	136	150
N259	59' x 55'	3,152	17'	\$1,100	273	148	170
N260	65' x 47'	2,893	17'	\$1,000	245	128	170
N261	56' x 55'	2,976	17'	\$1,050	255	132	180
N262	61' x 47'	2,757,	17'	\$950	256	128	170
N263	45' x 43'	1,945	17'	\$700	144	96	110
N263C	29' x 59'	1,605	17'	\$550	138	72	80
N264	53' x 47'	2,396	17'	\$850	214	104	130
DIAMOND 1	41' x 26	598	9'	\$200	20	N/A	20
DIAMOND 2	27' x 26'	408	9'	\$150	20	N/A	20
DIAMOND 3	27' x 30'	443	10'	\$150	20	N/A	20
DIAMOND 4	27' x 30'	444	10'	\$150	20	N/A	20
S101	29' x 21'	608	13'	\$200	38	24	30
S102	29' x 44'	1,227	15'	\$450	78	40	60
S103	29' x 44'	1,227	15'	\$450	78	40	60
S104	29' x 44'	1,227	15'	\$450	78	40	60
S105	29' x 44'	1,229	15'	\$450	78	40	60
S106	29' x 44'	1,227	15'	\$450	78	40	60
S107	29' x 44'	1,227	15'	\$450	78	40	60
S108	31' x 21'	633	13'	\$200	35	24	40
S109	31' x 22'	618	13'	\$200	33	24	30
S110	29' x 44'	1,237	13'	\$450	78	40	60
S111	29' x 44'	1,225	15'	\$450	78	40	60
S112	29' x 44'	1,227	15'	\$450	78	40	60
S113	29' x 44'	1,224	15'	\$450	78	40	60
S114	29' x 44'	1,229	15'	\$450	78	40	60
S115	29' x 44'	1,226	15'	\$450	78	40	60
S116	29' x 44'	1,228	15'	\$450	78	40	60
S117	31' x 22'	636	13'	\$200	32	24	30
S118	31' x 21'	611	13'	\$200	30	16	30

## **SOUTH HALL** | LEVEL 2



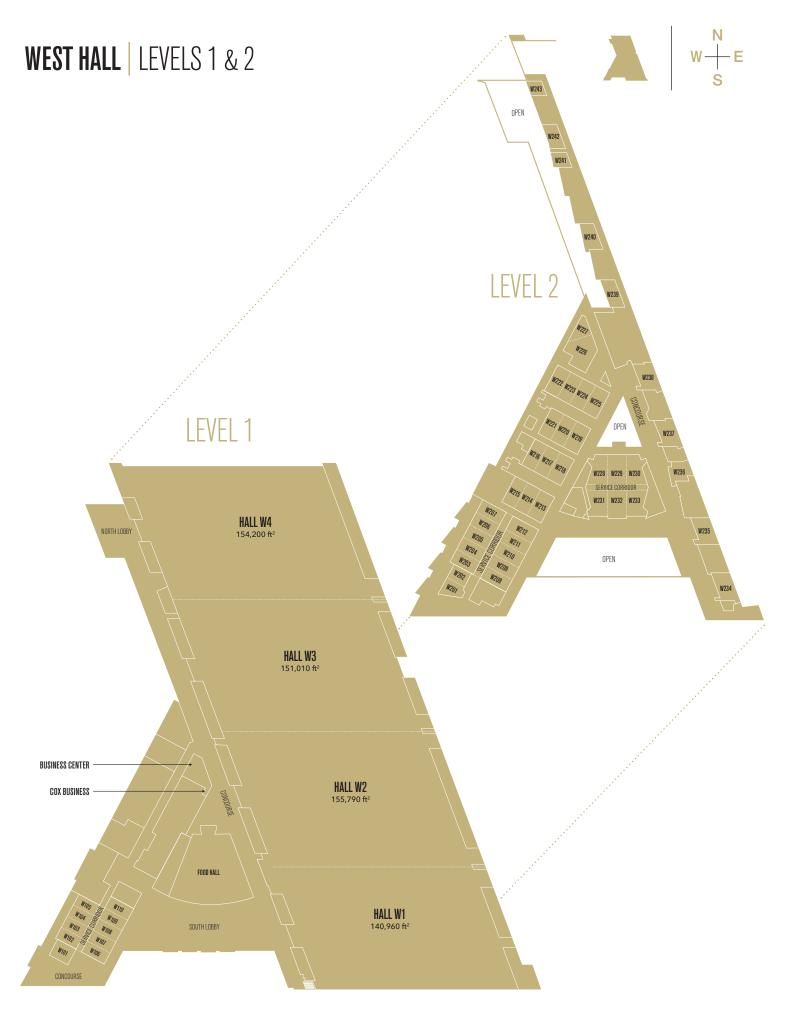


18 Las Vegas Convention and Visitors Authority | 3150 Paradise Rd., Las Vegas, NV 89109-9096 | T: 702-892-0711 | F: 702-892-2824



N ₩+E S

MEETING Room	ROOM Dimension	SQUARE FEET	CEILING Height	DAILY Rates	THEATER Capacity	CLASSROOM Capacity	BANQUET Capacity
S201	34' x 21'	709	13'	\$250	45	28	40
S202	29' x 44'	1,223	15'	\$450	78	36	60
S203	29' x 44'	1,215	15'	\$450	78	36	60
S204	29' x 43'	1,221	15'	\$450	78	36	60
S205	29'x 43'	1,216	15'	\$450	78	36	60
S206	29' x 44	1,221	15'	\$450	78	36	60
S207	29' x 44	1,220	15'	\$450	78	36	60
S208	31' x 21'	637	13'	\$200	35	24	30
S209	31' x 22'	617	13'	\$200	37	16	20
S210	34' x 44'	1,354	13'	\$450	89	48	80
S211	29' x 44'	1,229	15'	\$450	78	36	60
S212	29' x 44	1,230	15'	\$450	78	36	60
S213	29' x 44	1,182	15'	\$400	78	32	60
S214	29' x 44	1,181	15'	\$400	78	32	60
S215	29' x 44	1,230	15'	\$450	78	36	60
S216	29' x 44	1,233	15'	\$450	78	36	60
S217	31' x 21'	639	13'	\$200	35	16	30
S218	31' x 22	622	13'	\$200	35	16	30
S219	45' x 95'	4,228	18'	\$1,500	380	224	220
S220	45' x 97'	4,194	18'	\$1,450	414	224	220
S221	44' x 97'	4,216	18'	\$1,500	353	208	220
S222	60' x 97'	5,599	18'	\$1,950	475	256	270
S223	61' x 97'	5,680	18'	\$2,000	520	336	280
S224	45' x 52'	2,296	18'	\$800	160	116	120
S225	45' x 52'	2,245	18'	\$800	160	112	110
S226	44' x 52'	2,240	18'	\$800	160	116	110
S227	45' x 52'	2,245	18'	\$800	160	116	110
S228	56' x 52'	2,781	18'	\$950	200	144	140
S229	45' x 66'	2,937	18'	\$1,050	260	144	170
S230	44' x 66'	2,868	18'	\$1,000	234	144	150
S231	45' x 66'	2,876	18'	\$1,000	234	144	150
S232	45' x 66'	2,882	18'	\$1,000	252	144	150
S233	76' x 66'	4,921	18'	\$1,700	468	240	290



## **MEETING ROOMS** | W101 – W218

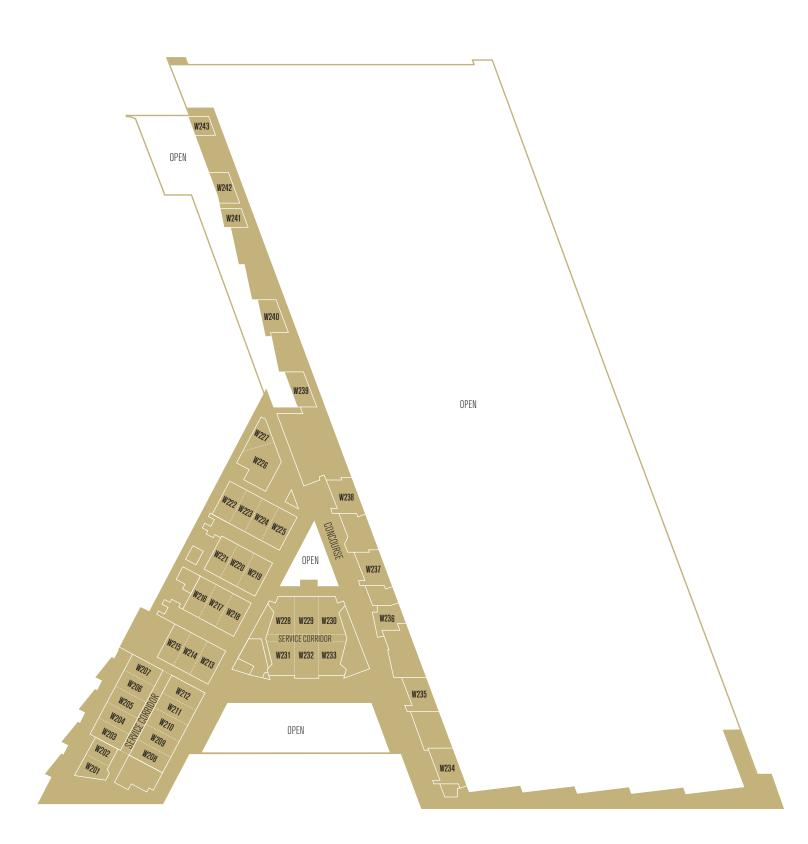
MEETING Room	ROOM Dimension	SQUARE FEET	CEILING Height	DAILY Rates	THEATER Capacity	CLASSROOM Capacity	BANQUET Capacity
W101	51'x42'	1,847	21′	\$650	144	70	60
W102	52'x28'	1,458	21′	\$500	222	104	100
W103	52'x30'	1,492	21′	\$500	222	104	100
W104	52'x30'	1,497	21′	\$500	222	104	100
W105	52'x28'	1,460	21′	\$500	222	104	100
W102-105		5,907	21′	\$2,000	888	416	400
W106	58'x28'	1,642	21′	\$550	222	104	100
W107	58'x30'	1,685	21'	\$600	222	104	100
W108	58'x30'	1,685	21′	\$600	222	104	100
W109	58'x30'	1,685	21′	\$600	222	104	100
W110	60'x29'	1,713	21′	\$600	173	80	90
W106-110		8,410	21′	\$2,950	1061	496	490
W102-110		16,108	21′	\$4,950	1,949	912	890
W201	41'x32'	1,559	20′	\$550	162	92	70
W202	40'x33'	1,343	20′	\$450	162	92	70
W201-202		2,902	20'	\$1,000	324	184	140
W203	55'x29'	1,571	21′	\$550	226	110	102
W204	55'x30'	1,585	21′	\$550	226	110	102
W205	55'x30'	1,585	21′	\$550	226	110	102
W206	55'x30'	1,585	21′	\$550	226	110	102
W207	55'x28'	1,565	21′	\$550	226	110	102
W203-207		7,891	21′	\$2,750	1,130	550	510
W208	58'x29'	1,704	21′	\$600	226	110	102
W209	58′x30′	1,718	21′	\$600	226	110	102
W210	58'x30'	1,718	21′	\$600	226	110	102
W211	58'x30'	1,718	21′	\$600	226	110	102
W212	58'x28'	1,650	21′	\$600	226	110	102
W208-212		8,508	21′	\$3,000	1,130	550	510
W203-212		18,649	21′	\$5,750	2,260	1,100	1,020
W213	55′x31′	1,937	20′	\$700	200	106	83
W214	55'x29'	1,726	20'	\$600	200	106	83
W215	55'x29'	1,739	20'	\$600	200	106	83
W213-215		5,402	20′	\$1,900	600	318	249
W216	58'x30'	1,807	20'	\$650	200	106	83
W217	58'x29'	1,829	20′	\$650	200	106	83
W218	58'x28'	1,752	20′	\$600	200	106	83
W216-218		5,388	20′	\$1,900	600	318	249

## **WEST HALL** LEVEL 2



## **MEETING ROOMS** | W219 - W243

W219    S4'x30'    1,903    20'    S650    200    106    83      W220    S4'x29'    1,724    20'    S600    200    106    83      W211    S4'x29'    1,724    20'    S600    200    106    83      W219     5353    20'    S1850    600    318    249      W219     5353    20'    S600    212    110    87      W223    S5'x29'    1,722    20'    S600    212    110    87      W224    S5'x29'    1,725    20'    S650    212    100    87      W225     7,325    20'    S650    212    100    87      W226    83'x3'    2,672    20'    S950    191    108    90      W227    65'x28'    1,817    20'    S650    191    108    135      W228    62'x38'    2,672    21'    S800 <th>MEETING Room</th> <th>ROOM Dimension</th> <th>SQUARE FEET</th> <th>CEILING Height</th> <th>DAILY Rates</th> <th>THEATER Capacity</th> <th>CLASSROOM Capacity</th> <th>BANQUET Capacity</th>	MEETING Room	ROOM Dimension	SQUARE FEET	CEILING Height	DAILY Rates	THEATER Capacity	CLASSROOM Capacity	BANQUET Capacity
W221    54'x29'    1,724    20'    5600    200    106    83      W219-221    -    5,353    20'    \$1,850    600    318    249      W222    55'x33'    1,955    20'    \$700    212    110    87      W223    55'x29'    1,724    20'    \$600    212    110    87      W224    55'x33'    1,172    20'    \$600    212    110    87      W224    55'x3'    1,172    20'    \$600    212    110    87      W224    55'x33'    1,172    20'    \$650    212    110    87      W225    5'x33'    2,672    20'    \$950    191    108    90      W226    83'x3'    2,672    20'    \$950    304    163    135      W227    65'x28'    1,817    20'    \$850    304    163    135      W228    62'x38'    2,275    21'	W219	54'x30'	1,903	20'	\$650	200	106	83
W219-2215,35320'\$1,850600318249W22255'x3'1,95520'\$70021211087W22355'x2'1,72220'\$60021211087W22455'x2'1,73620'\$60021211087W22555'x3'1,91220'\$65021211087W2255'x3'1,91220'\$65021211087W22683'x3'2,67220'\$95019110890W22765'x28'181720'\$65019110890W2262.8'x3'2,67221'\$850304163135W22765'x37'2,38521'\$800304163135W22862'x34'2,28421'\$800304163135W23062'x34'2,28421'\$800304163135W23153'x38'2,22821'\$800304163135W23259'x39'2,29621'\$800304163135W23153'x37'2,12021'\$800304163135W23456'x37'2,27511'\$800304163135W23456'x37'2,27511'\$800304163135W23456'x37'2,27511'\$800304163135W234<	W220	54'x29'	1,726	20′	\$600	200	106	83
W222    55×33'    1,955    20'    \$700    212    110    87      W223    55×29'    1,722    20'    \$600    212    110    87      W224    55×29'    1,736    20'    \$600    212    110    87      W225    55×33'    1,912    20'    \$650    212    110    87      W226    83×33    2,672    20'    \$950    191    108    90      W226    83×33    2,672    20'    \$950    191    108    90      W226    65×28'    1,817    20'    \$650    191    108    90      W227    -    -    4.489    20'    \$1,600    382    216    180      W228    62×37'    2,385    21'    \$800    304    163    135      W230    62×36'    2,284    21'    \$800    304    163    135      W231    53×37'    2,296    21' <td>W221</td> <td>54'x29'</td> <td>1,724</td> <td>20′</td> <td>\$600</td> <td>200</td> <td>106</td> <td>83</td>	W221	54'x29'	1,724	20′	\$600	200	106	83
W223    55'x29'    1,722    20'    \$600    212    110    87      W224    55'x29'    1,736    20'    \$600    212    110    87      W225    55'x33'    1,912    20'    \$650    212    110    87      W225    55'x33'    1,912    20'    \$650    212    110    87      W225    55'x33'    1,912    20'    \$52,550    848    440    348      W226    83'x33'    2,672    20'    \$950    191    108    90      W227    65'x26'    1,817    20'    \$650    191    108    90      W226    62'x37'    2,385    21'    \$800    304    163    135      W220    62'x36'    2,284    21'    \$800    304    163    135      W230    62'x36'    2,284    21'    \$800    304    163    135      W231    53'x38'    2,226    21' <td>W219-221</td> <td></td> <td>5,353</td> <td>20'</td> <td>\$1,850</td> <td>600</td> <td>318</td> <td>249</td>	W219-221		5,353	20'	\$1,850	600	318	249
W224    55'x29'    1,736    20'    \$600    212    110    87      W225    55'x33'    1,912    20'    \$650    212    110    87      W225    55'x33'    1,912    20'    \$650    212    110    87      W225    55'x33'    2,672    20'    \$2,550    848    440    348      W226    83'x33'    2,672    20'    \$950    191    108    90      W227    65'x28'    1,817    20'    \$650    191    108    90      W226    62'x37'    2,385    21'    \$800    304    163    135      W229    62'x36'    2,275    21'    \$800    304    163    135      W230    62'x36'    2,284    21'    \$800    304    163    135      W231    53'x36'    2,296    21'    \$800    304    163    135      W232    59'x39'    2,296    21' <td>W222</td> <td>55′x33′</td> <td>1,955</td> <td>20'</td> <td>\$700</td> <td>212</td> <td>110</td> <td>87</td>	W222	55′x33′	1,955	20'	\$700	212	110	87
W22555%33'1,91220'\$65021211087W222-2257,32520'\$2,550848440348W22683%33'2,67220'\$95019110890W22765%28'1,81720'\$65019110890W226-2274,48920'\$1,600382216180W22862%37'2,38521'\$800304163135W22962%38'2,27521'\$800304163135W23062%36'2,28421'\$800304163135W23053%38'2,22821'\$800304163135W23153%38'2,22821'\$800304163135W23259%39'2,29621'\$800304163135W23353%37'2,12021'\$800304163135W23456%37'2,27311'\$80025512480W23556%36'2,18011'\$75025512480W23645%36'1,65711'\$6007848N/AW23755%36'2,49511'\$50025512480W23857%36'2,45211'\$50025512480W23657%25'1,36911'\$50025512480W23857%36'<	W223	55'x29'	1,722	20′	\$600	212	110	87
W222-225     7,325    20'    52,550    848    440    348      W226    83×33'    2,672    20'    \$950    191    108    90      W227    65×28'    1,817    20'    \$650    191    108    90      W226-227     4,489    20'    \$1,600    382    216    180      W228    62×33'    2,385    21'    \$800    304    163    135      W229    62×33'    2,275    21'    \$800    304    163    135      W230    62×36'    2,284    21'    \$800    304    163    135      W231    53×38'    2,228    21'    \$800    304    163    135      W232    59×39'    2,296    21'    \$800    304    163    135      W233    53×37'    2,120    21'    \$800    304    163    135      W234    56×37'    2,273    11'	W224	55'x29'	1,736	20′	\$600	212	110	87
W226    83'x33'    2,672    20'    \$950    191    108    90      W227    65'x28'    1,817    20'    \$650    191    108    90      W227     4,489    20'    \$1,600    382    216    180      W228    62'x37'    2,385    21'    \$800    304    163    135      W229    62'x36'    2,284    21'    \$800    304    163    135      W230    62'x36'    2,284    21'    \$800    304    163    135      W231    53'x38'    2,228    21'    \$800    304    163    135      W232    59'x39'    2,296    21'    \$800    304    163    135      W231    53'x37'    2,120    21'    \$750    304    163    135      W232    59'x39'    2,296    21'    \$800    304    163    135      W233    53'x37'    2,120    21'	W225	55'x33'	1,912	20′	\$650	212	110	87
W227    65'x28'    1,817    20'    \$650    191    108    90      W226-227     4,489    20'    \$1,600    382    216    180      W228    62'x37'    2,385    21'    \$850    304    163    135      W229    62'x38'    2,275    21'    \$800    304    163    135      W230    62'x36'    2,284    21'    \$800    304    163    135      W230    62'x36'    2,284    21'    \$800    304    163    135      W231    53'x38'    2,228    21'    \$800    304    163    135      W232    59'x39'    2,296    21'    \$800    304    163    135      W231    53'x37'    2,120    21'    \$800    304    163    135      W232    59'x39'    2,273    11'    \$800    255    124    80      W234    56'x37'    2,273    11'<	W222-225		7,325	20'	\$2,550	848	440	348
W226-227     4,489    20'    \$1,600    382    216    180      W228    62'x37'    2,385    21'    \$850    304    163    135      W229    62'x38'    2,275    21'    \$800    304    163    135      W230    62'x36'    2,284    21'    \$800    304    163    135      W230    62'x36'    2,284    21'    \$800    304    163    135      W230    62'x36'    2,284    21'    \$800    304    163    135      W231    53'x38'    2,228    21'    \$800    304    163    135      W232    59'x39'    2,296    21'    \$800    304    163    135      W233    53'x37'    2,120    21'    \$750    304    163    135      W234    56'x37'    2,120    21'    \$2,350    912    489    405      W234    56'x36'    2,120	W226	83'x33'	2,672	20′	\$950	191	108	90
W228    62'x37'    2,385    21'    \$850    304    163    135      W229    62'x38'    2,275    21'    \$800    304    163    135      W230    62'x36'    2,284    21'    \$800    304    163    135      W230    62'x36'    2,284    21'    \$800    304    163    135      W230    62'x36'    2,284    21'    \$800    304    163    135      W231    53'x38'    2,228    21'    \$800    304    163    135      W232    59'x39'    2,296    21'    \$800    304    163    135      W233    53'x37'    2,120    21'    \$750    304    163    135      W233    53'x37'    2,120    21'    \$750    304    163    135      W234    56'x36'    2,180    11'    \$2,350    912    489    405      W234    56'x36'    2,180    1	W227	65'x28'	1,817	20'	\$650	191	108	90
W22962'x38'2,27521'\$800304163135W23062'x36'2,28421'\$800304163135W228-2306,94421'\$2,450912489405W23153'x38'2,22821'\$800304163135W23259'x39'2,29621'\$800304163135W23353'x37'2,12021'\$800304163135W23453'x37'2,12021'\$750304163135W23456'x37'2,27311'\$80025512480W23456'x36'2,18011'\$80025512480W23556'x36'2,19011'\$80025512480W23645'x36'1,65711'\$6007848N/AW23755'x36'2,24511'\$80025512480W23857'x36'2,24511'\$6007848N/AW23955'x25'1,36911'\$50025512480W23955'x25'1,45211'\$6007848N/AW23955'x25'1,45211'\$60025512480W23955'x25'1,36911'\$60025512480W23955'x25'1,36911'\$60025512480W230	W226-227		4,489	20'	\$1,600	382	216	180
W23062'x36'2,28421'\$800304163135W228-2306,94421'\$2,450912489405W23153'x38'2,22821'\$800304163135W23259'x39'2,29621'\$800304163135W23353'x37'2,12021'\$750304163135W23453'x37'2,12021'\$750304163135W23456'x37'2,27311'\$80025512480W23556'x36'2,18011'\$75025512480W23645'x36'1,65711'\$8007848N/AW23755'x36'2,19711'\$75025512480W23857'x36'2,24511'\$80025512480W23955'x25'1,36911'\$75025512480W23955'x25'1,36911'\$80025512480W23955'x25'1,36911'\$80025512480W23955'x25'1,45211'\$80025512480W23054'x25'1,45211'\$80025512480W23155'x25'1,45211'\$80025512480W23355'x25'1,45211'\$80025512480W234 <td>W228</td> <td>62'x37'</td> <td>2,385</td> <td>21′</td> <td>\$850</td> <td>304</td> <td>163</td> <td>135</td>	W228	62'x37'	2,385	21′	\$850	304	163	135
W228-2306,94421'\$2,450912489405W23153'x38'2,22821'\$800304163135W23259'x39'2,29621'\$800304163135W23353'x37'2,12021'\$750304163135W231-2336,64421'\$2,350912489405W228-23315,24521'\$48001,824978810W23456'x37'2,27311'\$80025512480W23556'x36'2,18011'\$75025512480W23645'x36'1,65711'\$6007848N/AW23755'x36'2,19711'\$75025512480W23857'x36'2,24511'\$80025512480W23955'x25'1,36911'\$50025512480W24054'x25'1,45211'\$6007848N/AW24134'x26'90611'\$50025512480W24251'x25'1,23611'\$4507848N/A	W229	62'x38'	2,275	21′	\$800	304	163	135
W23153'x38'2,22821'\$800304163135W23259'x39'2,29621'\$800304163135W23353'x37'2,12021'\$750304163135W231-2336,64421'\$2,350912489405W228-23315,24521'\$4,8001,824978810W23456'x37'2,27311'\$80025512480W23556'x36'2,18011'\$75025512480W23645'x36'1,65711'\$6007848N/AW23755'x36'2,19711'\$75025512480W23857'x36'2,24511'\$80025512480W23955'x25'1,36911'\$50025512480W24054'x25'1,45211'\$50025512480W24134'x26'90611'\$3007848N/AW24251'x25'1,23611'\$4501226470	W230	62'x36'	2,284	21′	\$800	304	163	135
W23259'x39'2,29621'\$800304163135W23353'x37'2,12021'\$750304163135W231-2336,64421'\$2,350912489405W228-23315,24521'\$4,8001,824978810W23456'x37'2,27311'\$80025512480W23556'x36'2,18011'\$75025512480W23645'x36'1,65711'\$6007848N/AW23755'x36'2,19711'\$600784880W23857'x36'2,24511'\$60025512480W23955'x25'1,36911'\$50025512480W24054'x25'1,45211'\$50025512480W24134'x26'90611'\$3007848N/AW24251'x25'1,23611'\$4501226470	W228-230		6,944	21′	\$2,450	912	489	405
W23353'x37'2,12021'\$750304163135W231-2336,64421'\$2,350912489405W228-23315,24521'\$4,8001,824978810W23456'x37'2,27311'\$80025512480W23556'x36'2,18011'\$75025512480W23645'x36'1,65711'\$6007848N/AW23755'x36'2,19711'\$75025512480W23857'x36'2,24511'\$80025512480W23955'x25'1,36911'\$50025512480W24054'x25'1,45211'\$3007848N/AW24134'x26'90611'\$3007848N/AW24251'x25'1,23611'\$4501226470	W231	53'x38'	2,228	21′	\$800	304	163	135
W231-233 $6,644$ $21'$ $\$2,350$ $912$ $489$ $405$ W228-233 $15,245$ $21'$ $\$4,800$ $1,824$ $978$ $810$ W234 $56'x37'$ $2,273$ $11'$ $\$800$ $255$ $124$ $80$ W235 $56'x36'$ $2,180$ $11'$ $\$750$ $255$ $124$ $80$ W236 $45'x36'$ $1,657$ $11'$ $\$600$ $78$ $48$ $N/A$ W237 $55'x36'$ $2,197$ $11'$ $\$750$ $255$ $124$ $80$ W238 $57'x36'$ $2,245$ $11'$ $\$800$ $255$ $124$ $80$ W239 $55'x25'$ $1,369$ $11'$ $\$500$ $255$ $124$ $80$ W240 $54'x25'$ $1,452$ $11'$ $\$500$ $255$ $124$ $80$ W241 $34'x26'$ $906$ $11'$ $\$500$ $255$ $124$ $80$ W242 $51'x25'$ $1,236$ $11'$ $\$300$ $78$ $48$ $N/A$	W232	59'x39'	2,296	21′	\$800	304	163	135
W228-23315,24521'\$4,8001,824978810W23456'x37'2,27311'\$80025512480W23556'x36'2,18011'\$75025512480W23645'x36'1,65711'\$6007848N/AW23755'x36'2,19711'\$75025512480W23857'x36'2,24511'\$80025512480W23955'x25'1,36911'\$50025512480W24054'x25'1,45211'\$50025512480W24134'x26'90611'\$3007848N/AW24251'x25'1,23611'\$4501226470	W233	53'x37'	2,120	21′	\$750	304	163	135
W23456'x37'2,27311'\$80025512480W23556'x36'2,18011'\$75025512480W23645'x36'1,65711'\$6007848N/AW23755'x36'2,19711'\$75025512480W23857'x36'2,24511'\$80025512480W23955'x25'1,36911'\$50025512480W24054'x25'1,45211'\$50025512480W24134'x26'90611'\$3007848N/AW24251'x25'1,23611'\$4501226470	W231-233		6,644	21′	\$2,350	912	489	405
W23556'x36'2,18011'\$75025512480W23645'x36'1,65711'\$6007848N/AW23755'x36'2,19711'\$75025512480W23857'x36'2,24511'\$80025512480W23955'x25'1,36911'\$50025512480W24054'x25'1,45211'\$50025512480W24134'x26'90611'\$3007848N/AW24251'x25'1,23611'\$4501226470	W228-233		15,245	21′	\$4,800	1,824	978	810
W23645'x36'1,65711'\$6007848N/AW23755'x36'2,19711'\$75025512480W23857'x36'2,24511'\$80025512480W23955'x25'1,36911'\$50025512480W24054'x25'1,45211'\$50025512480W24134'x26'90611'\$3007848N/AW24251'x25'1,23611'\$4501226470	W234	56′x37′	2,273	11′	\$800	255	124	80
W23755'x36'2,19711'\$75025512480W23857'x36'2,24511'\$80025512480W23955'x25'1,36911'\$50025512480W24054'x25'1,45211'\$50025512480W24134'x26'90611'\$3007848N/AW24251'x25'1,23611'\$4501226470	W235	56'x36'	2,180	11′	\$750	255	124	80
W23857'x36'2,24511'\$80025512480W23955'x25'1,36911'\$50025512480W24054'x25'1,45211'\$50025512480W24134'x26'90611'\$3007848N/AW24251'x25'1,23611'\$4501226470	W236	45'x36'	1,657	11′	\$600	78	48	N/A
W23955'x25'1,36911'\$50025512480W24054'x25'1,45211'\$50025512480W24134'x26'90611'\$3007848N/AW24251'x25'1,23611'\$4501226470	W237	55'x36'	2,197	11′	\$750	255	124	80
W24054'x25'1,45211'\$50025512480W24134'x26'90611'\$3007848N/AW24251'x25'1,23611'\$4501226470	W238	57'x36'	2,245	11′	\$800	255	124	80
W241    34'x26'    906    11'    \$300    78    48    N/A      W242    51'x25'    1,236    11'    \$450    122    64    70	W239	55'x25'	1,369	11′	\$500	255	124	80
W242 51'x25' 1,236 11' \$450 122 64 70	W240	54'x25'	1,452	11′	\$500	255	124	80
	W241	34'x26'	906	11′	\$300	78	48	N/A
W243    31'x25'    770    11'    \$250    70    45    50	W242	51'x25'	1,236	11′	\$450	122	64	70
	W243	31'x25'	770	11′	\$250	70	45	50





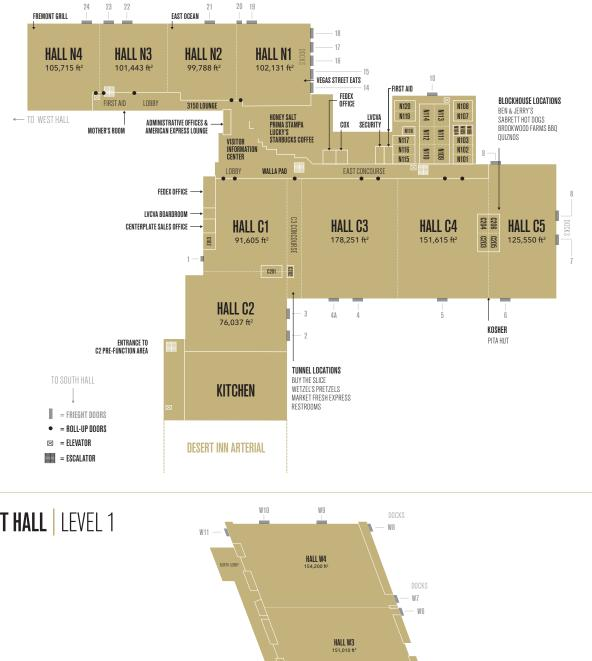


## **MEETING ROOMS** | W301 – W327

MEETING Room	ROOM Dimension	SQUARE FEET	CEILING Height	DAILY Rates	THEATER Capacity	CLASSROOM Capacity	BANQUET Capacity
W301	50'x20'	1,035	21′	\$350	78	56	N/A
W302	50'x20'	1,032	21′	\$350	78	56	N/A
W303	54′x27′	1,475	21′	\$500	297	110	98
W304	54'x30'	1,569	21′	\$550	297	110	98
W305	54'x30'	1,569	21′	\$550	297	110	98
W306	54′x28′	1,573	21′	\$550	297	110	98
W303-306		6,186	21′	\$2,150	1,188	440	392
W307	58′x27′	1,611	21′	\$550	297	110	98
W308	58'x30'	1,724	21′	\$600	297	110	98
W309	58'x30'	1,724	21′	\$600	297	110	98
W310	58'x28'	1,679	21′	\$600	297	110	98
W307-310		6,738	21′	\$2,350	1,188	440	392
W303-310		14,735	21′	\$4,500	2,376	880	784
W311	55′x31′	1,797	21′	\$650	200	106	83
W312	55'x29'	1,743	21′	\$600	200	106	83
W313	55′x28′	1,709	21′	\$600	200	106	83
W311-313		5,249	21′	\$1,850	600	318	249
W314	58'x28'	1,787	21′	\$650	200	106	83
W315	58'x29'	1,829	21′	\$650	200	106	83
W316	58′x31′	1,943	21′	\$700	200	106	83
W314-316		5,559	21′	\$2,000	600	318	249
W317	51′x31′	1,854	21′	\$650	200	106	83
W318	51'x29'	1,661	21′	\$600	200	106	83
W319	52'x28'	1,635	21′	\$550	200	106	83
W317-319		5,150	21′	\$1,800	600	318	249
W320	60'x28'	1,771	21′	\$600	180	80	80
W321	60'x28'	1,788	21′	\$650	180	80	80
W322	62'x35'	2,386	21′	\$850	304	163	138
W323	62'x38'	2,294	21′	\$800	304	163	138
W324	62'x35'	2,336	21′	\$800	304	163	138
W322-324		7,016	21′	\$2,450	912	489	414
W325	52′x36′	2,167	21′	\$750	304	163	138
W326	59′x39′	2,262	21′	\$800	304	163	138
W327	52'x36'	2,118	21′	\$750	304	163	138
W325-327		6,547	21′	\$2,300	912	489	414
W322-327		15,217	21′	\$4,750	1,824	978	828
TERRACE		14,447					

### FREIGHT & ROLL-UP DOORS | MAPS

#### **CENTRAL & NORTH HALL** LEVEL 1



#### WEST HALL | LEVEL 1 DOCKS W5 - W4 **BUSINESS CENTER** HALL W2 COX BUSINESS

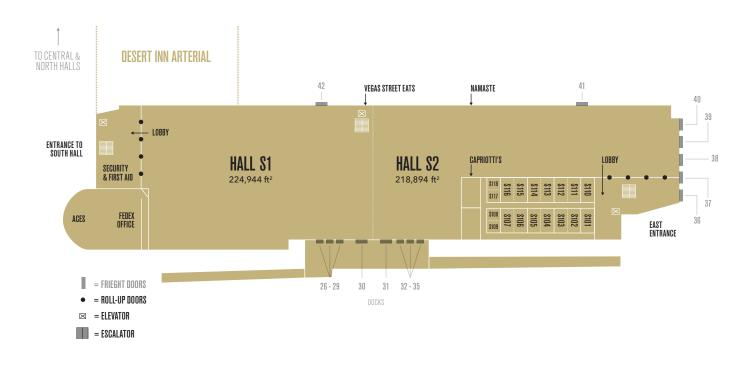
HALL W1 140,960 ft<sup>2</sup> DOCKS - W1

DOCKS

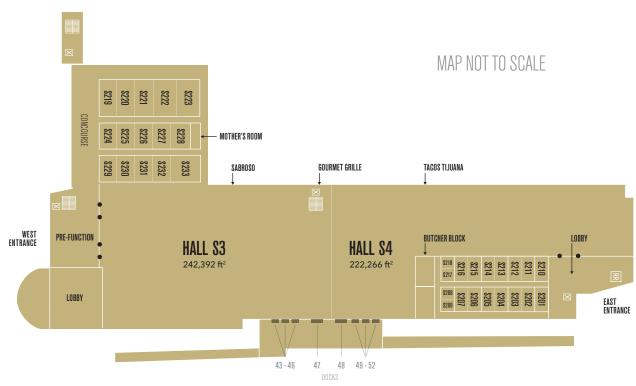
- W3 - W2



#### SOUTH HALL | LEVEL 1



**SOUTH HALL** LEVEL 2







## **PARKING LOTS** INFORMATION FOR LEASABLE SPACE

PARKING LOT	LOT SQUARE FOOTAGE	NUMBER OF SPACES	PRICE PER LOT
SILVER LOT 1 A	104,332 ft <sup>2</sup>	275	\$2,750
SILVER LOT 1 B	75,203 ft <sup>2</sup>	221	\$2,210
SILVER LOT 1 SUBTOTAL	179,535 ft²	496	\$4,960
SILVER LOT 2 A	80,511 ft <sup>2</sup>	204	\$2,040
SILVER LOT 2 B	44,041 ft <sup>2</sup>	137	\$1,370
SILVER LOT 2 SUBTOTAL	124,552 ft <sup>2</sup>	341	\$3,410
SILVER LOT 3	91,361 ft²	183	\$1,830
SILVER LOT 1-3 TOTAL	395,448 ft <sup>2</sup>	1,020	\$ 10,200
BRONZE LOT 1 A	108,404 ft <sup>2</sup>	253	\$2,530
BRONZE LOT 1 B	113,997 ft <sup>2</sup>	293	\$2,930
BRONZE LOT 1 SUBTOTAL	222,401 ft <sup>2</sup>	546	\$5,460
BRONZE LOT 2 A	110,107 ft <sup>2</sup>	283	\$2,830
BRONZE LOT 2 B	67,183 ft <sup>2</sup>	130	\$1,300
BRONZE LOT 2 SUBTOTAL	177,290 ft <sup>2</sup>	413	\$4,130
BRONZE LOT 3	129,820 ft <sup>2</sup>	352	\$3,520
BRONZE 1-3 TOTAL	529,511 ft <sup>2</sup>	1311	\$13,110
PLATINUM LOT 1 A	95,045 ft <sup>2</sup>	295	\$2,950
PLATINUM LOT 1 B	96,068 ft <sup>2</sup>	205	\$2,050
PLATINUM LOT 1 SUBTOTAL	191,113 ft²	500	\$5,000
PLATINUM LOT 2 A	142,351 ft <sup>2</sup>	333	\$3,330
PLATINUM LOT 2 B	58,880 ft <sup>2</sup>	132	\$1,320
PLATINUM LOT 2 SUBTOTAL	201,231 ft <sup>2</sup>	465	\$4,650
PLATINUM LOT 3 A	163,487 ft <sup>2</sup>	479	\$4,790
PLATINUM LOT 3 B	193,699 ft <sup>2</sup>	388	\$3,880
PLATINUM LOT 3 SUBTOTAL	357,186 ft <sup>2</sup>	867	\$8,670
PLATINUM 1-3 TOTAL	749,530 ft <sup>2</sup>	1,832	\$18,320
DIAMOND LOT 1**	100,934 ft <sup>2</sup>	276	\$2,760
DIAMOND LOT 2**	98,184 ft <sup>2</sup>	280	\$2,800
DIAMOND 1-2 TOTAL	199,118 ft <sup>2</sup>	544	\$5,560
BLUE LOT 1	54,182 ft <sup>2</sup>	140	\$1,400
BLUE LOT 2	42,836 ft <sup>2</sup>	100	\$1,000
BLUE 1-2 TOTAL	97,018 ft <sup>2</sup>	245	\$2,450
ORANGE LOT 1	221,603 ft <sup>2</sup>	332	\$3,320
ORANGE LOT 2	137,409 ft <sup>2</sup>	250	\$2,500
ORANGE 1-2 TOTAL	226,267 ft <sup>2</sup>	582	\$5,820
RED LOT**	4,664 ft <sup>2</sup>		
WHITE LOT	87,940 ft <sup>2</sup>	117	\$1,170
PARKING LOTS TOTAL	2,105,373 ft <sup>2</sup>	5,146	\$51,460

\* When lot is leased in it's entirety, additional space is available. \*Silver Lot - Additional spce: 19,396 ft², 7 parking spaces | \*Bronze Lot - Additional spce: 55,917 ft²

\*\* Currently under construction

Lots are all subject to change due to current construction.

## CONVENTION CENTER **SERVICES & POLICIES**

The Las Vegas Convention and Visitors Authority can help you plan the perfect gathering, from obtaining room blocks to facility recommendations. For additional information about lodging, transportation, attractions, shows and events, or to view Las Vegas maps, visit VegasMeansBusiness.com.

#### **EXHIBIT HALLS**

Minimum rate versus \$.35 per net square foot, whichever is greater, per individual hall, per show day when used for commercial exhibits. Total number of move in/move out days is equal to one times the number of show days at no charge. Additional move in/out days are priced at 50 percent of the charged rental rate of hall. One-half normal illumination will be allowed for move in and move out days. Additional lighting, heating and air conditioning requested by the Lessee will be assessed a charge based on actual usage during move in/move out.

#### **MEETING ROOMS**

Subject to availability meeting rooms will be assigned at the time exhibit space is tentatively held. Meeting room charges are based on 10 complimentary meeting rooms per 100,000 sq. feet of paid exhibition space. Additional meeting rooms are subject to availability at published rates. Meeting rooms used for exhibitions or subleased will be subject to additional charges. One-time setup per day includes custodial (except when used for offices or exhibit space), lights, heat, air and sound service. Changeovers and revised room set-ups will be charged a daily room rate. Refer to Exhibit A of lease for all other charges.

#### LOBBIES AND CONCOURSE

Lobbies and foyer areas are public domain areas and are to be used for ingress/egress. Leased commercial booths or manned publication booths may be permitted.





#### **CENTERPLATE** 702-943-6779

CenterplateLasVegas@centerplate.com

As the exclusive hospitality partner to the Las Vegas Convention Center, Centerplate is proud to offer full-service catering, popup and fixed retail dining, themed lounges, cafés and restaurants to meet the needs of our planners, exhibitors and guests. Our dedicated event professionals are committed to making the time you spend with us more enjoyable and more valuable. Please contact us about your next event.

#### SPONSORSHIP AND BRAND ACTIVATION

Want to go beyond the expected? How about a branded restaurant, right on the show floor? Or a sponsored program to add impressions and maximize exposure? We help you become part of the experience with marketing and sponsorship opportunities that extend beyond the booth to engage guests for a lasting connection. Give your Centerplate sales team a call to explore the possibilities.

#### **RECEPTIONS, BANOUETS & BEYOND**

Share your good taste with the world! This is your moment to make an impression, and our world-class culinary team and service professionals are here to help you shine. Craft a memorable event, with delicious, fun and inviting service and menus. Our catering and event managers specialize in getting it just right. Since it's Las Vegas, that means a wealth of possibilities: modern culinary, elegant banquets, fun cocktail receptions - for breakfast, lunch, dinner or anything in between. Contact us today for a portfolio of events and options.

#### **EXHIBITOR HOSPITALITY**

Centerplate can help you do more on the floor! Make your brand a destination with our exhibitor services designed to perk up your meetings or drive traffic to your booth.

- Need an in-booth café and espresso setup to capture attention and keep your clients fueled?
- How about catering or boxed meals to make sure that your event team isn't going hungry?

From engaging after-hours receptions to easy ordering of delicious meals for clients and staff, the Centerplate team is dedicated to Making It Better To Be There<sup>®</sup>. Contact our exhibitor sales team at exhibitorcateringlvcc@centerplate.com

or order online: lvcvaexpresscatering.ezplanit.com.

#### **RESTAURANTS, CAFÉS AND RETAIL DINING**

Conveniently located throughout the center in the exhibit halls, as well as two designated eat-in markets, Centerplate's dining options are casual and accessible with a tantalizing array of local and global flavors.

#### HIGHLIGHTS INCLUDE:

HoneySalt - Fresh and innovative farm-to-table inspired from the award-winning local restaurant by restaurateur Elizabeth Blau and Chef Kim Canteenwalla.

Walla Pao – Asian-inspired kitchen featuring cucumber wakame salad, Asian slaw, hand-rolled sushi rolls and authentic specialties.

Starbucks - Favorite stop for coffee, espresso, tea and bakery goods.

Lucky's Restaurant (Level 1, located off the Grand Lobby) and Aces Restaurant (Level 1, located in the South Hall Lobby) each feature Bachi Burger, Lindo Michoacan, Atomic Pizza, salads, sandwiches, beverages, and a variety of grab-and-go snacks.

Additional options include Kosher foods, fresh salads, Mexican, pizza, barbecue, and more.

## COX **BUSINESS®**

#### **COX BUSINESS –** ADVANCED CONVENTION SERVICES

Toll Free 855-519-2624 FAX 833-467-1219 lvcc.orders@cox.com | TradeShows.coxhn.net

Cox Business is the exclusive full-service provider for all data, voice and cable TV services at the Las Vegas Convention Center (LVCC).

#### DIGITAL ADVERTISING

Reach convention attendees through advertising on the 7 location, 14 display digital signage network throughout the LVCC. These strategically placed monitors range in size from a 55" monitor to our two 40 foot seamless LED screens in the grand lobby.

#### INTERNET AND WIFI SERVICES

Cox Business has a full array of internet services available. We can customize a solution that fits all your specific needs for the show. From shared and dedicated high-speed internet access (up to 10 Gbps) to special circuit needs, Cox Business will deliver a seamless network solution. Our services include best-of-class switches, hubs and cabling.

#### **VOICE SERVICES**

Stay connected throughout the show with the full suite of voice solutions from Cox Business. Process your orders directly on the spot with our single line service or leverage our Polycom conference phones to work hands free.

#### VIDEO SERVICES

Complement your event with dynamic cable television service that includes a full HD line up. Cox Business offers a variety of channels, from local broadcast, news, sports, weather and specialized programming, to keep your guests entertained.



#### FEDEX OFFICE 702-733-2898

FedEx Office is the leader in document management, production and fulfillment services to the Convention and Hospitality industry. With the broadest range of digital document production services and solution centers, FedEx Office has applied this expertise and understanding of this unique market at multiple convention properties around the world. Their experience and superior levels of quality customer service continues to set the pace.



#### AMERICAN EXPRESS LOUNGE

Each day, American Express makes it easier, safer and more rewarding for consumers and businesses to purchase the things they need and for merchants to sell their goods and services. An engine of commerce, American Express provides innovative payment, travel and expense management solutions for individuals and businesses of all sizes.

The American Express Lounge provides American Express customers with a productive retreat while attending events at the Las Vegas Convention Center. Whether you need somewhere guiet to meet, a break from the trade show floor, Wi-Fi, or coffee and snacks, American Express is there to support you. You can find the American Express Lounge after you walk through the Central Hall main entrance.

For more information, please visit AmericanExpress.com/conventioncenterlounges





# a new era

#### LAS VEGAS CONVENTION AND VISITORS AUTHORITY

3150 Paradise Rd., Las Vegas, NV 89109-9096

T: 702-892-0711 | F: 702-892-2824

Learn more at VegasMeansBusiness.com

